## Requesting an Appointment Guide

Have handy your vision insurance information. Questions regarding insurance? Please click <u>HERE</u>.



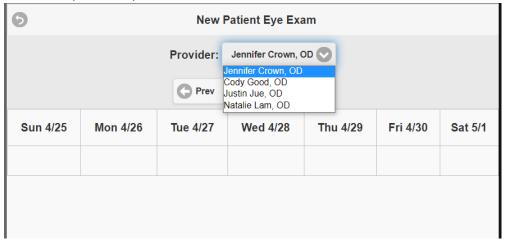
1. Select New Patient Eye Exam or Established Eye Exam. See the guide below to help you make the correct selection.

New Patient – If it's your first visit to My Little Eye Shop LLC, then you are considered a new patient. Welcome! (Even if you have visited other Costco Eye Clinic locations, you would be considered a new patient at My Little Eye Shop LLC because all of the eye clinics within a Costco are independently run)

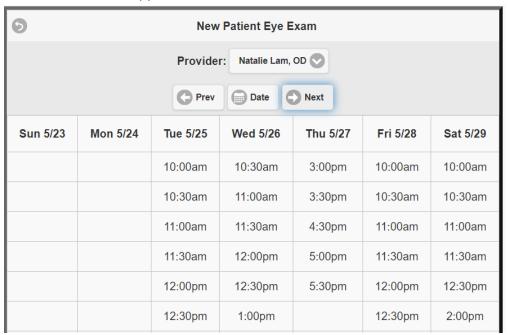
• It's been longer than 5 years since your last visit to our clinic.

**Existing Patient: Comprehensive** – If you are a returning patient to My Little Eye Shop LLC, then you are considered an existing patient.

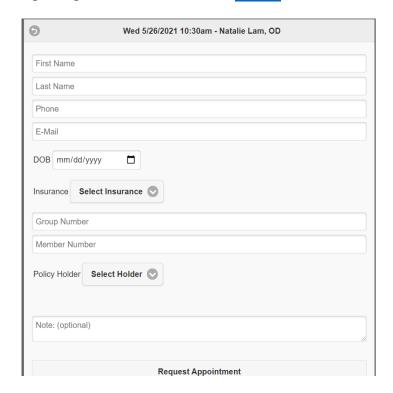
- If you have been seen at our clinic less than 5 years ago.
- 2. Select the provider you wish to schedule with.



3. Use the arrows to toggle through the available appointment times for the provider you selected and choose the desired appointment time.



4. Complete all fields to help us help you better. Insurances listed are the ones we are able to bill directly, as long as, your insurance company doesn't contract the vision insurance plan to a third party. Questions regarding insurance? Please click HERE.



5. To send your request to us, select the "Request Appointment" button on the bottom. A confirmation screen will appear if completed successfully.

